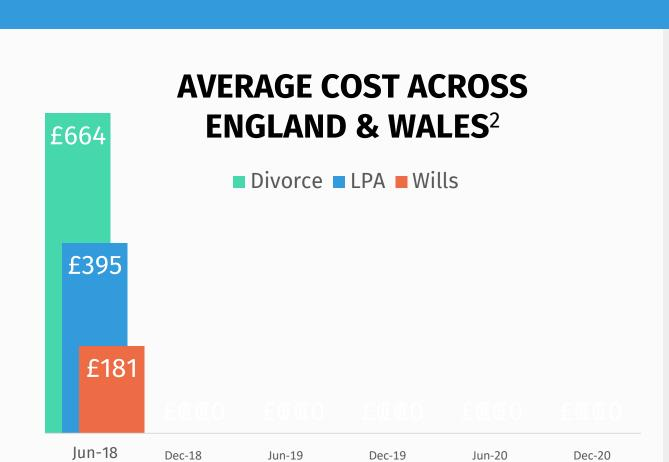


JUNE 2018 **FIXED FEE PRICE & RATINGS SURVEY**

Nationwide research into what you should be paying for common legal services and where to find best value & quality.

6,016 law firms across England & Wales were analysed in June 2018¹ 56.88% of laws firms do not mention fixed fees on their websites of laws firms have no website or digital presence **ONLY 9.57%** are publishing fixed fees on their websites 7.51% say they do fixed fees but they don't appear on their

GUIDE PRICES FOR A DIVORCE, LPA AND WILL





People want to find good value and reliable high quality legal services when dealing with life's major events and our data shows that by shopping around and comparing law firms they are able to find products well suited to their needs.

Looking at consumer preferences, two key facts emerged:

PRICE v QUALITY

HIGHER COSTS DO NOT NECESSARILY GUARANTEE QUALITY Percentage of consumers rating services 4 or 5 stars based on price range. 100% of 4/5 star ratings 67% 55% **High Price Low Price** 33% **High Price** 0%

Wills

simpler matters such as drafting a Will, there is greater flexibility to choose lower cost providers;

This indicates that for:

- higher levels of guidance and support required for services like divorce, low cost indicates lower guality and lower satisfaction levels from clients.
- In our view, it's not just a false economy for consumers, it's also a false economy for law firms to try to offer unrealistic low cost products, especially as consumers clearly use the accompanying ratings as a barometer of suitability.

IT'S A RACE TO THE MIDDLE



based on reputation and price.

SRA³ research shows that consumers make decisions



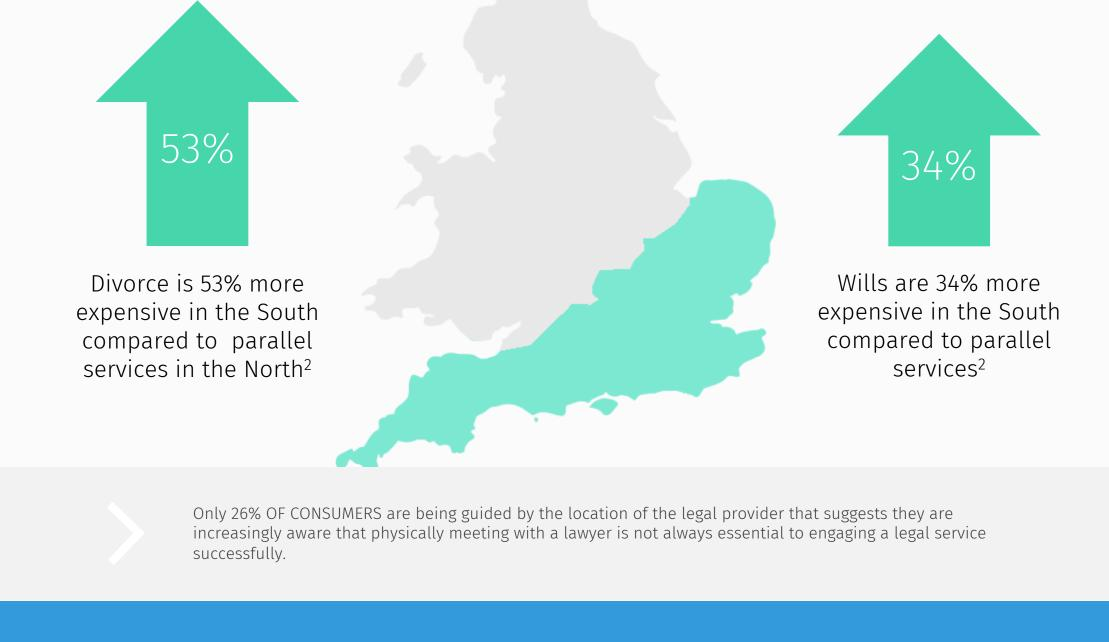
Divorce

32% price

published by law firms.

product.

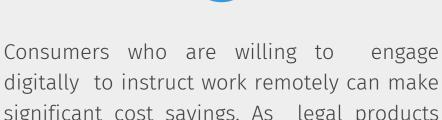
THERE IS A NORTH/SOUTH PRICE DIFFERENCE BETWEEN PARALLEL SERVICES



SHOPPING AROUND BRINGS CONSUMER COST SAVINGS



10,393 (as at May 2018) regulated law firms in England & Wales.



significant cost savings. As legal products become increasingly digital and more fixed fees are posted online, this trend is set to continue. Fixed fees products are widespread across England & Wales so shopping around is already achievable, especially

considering working remotely with a law firm.

£201 - £300

- Price range bands from cheapest to highest for the 6,016 law firms analysed across England and Wales. High **Price Ranges** Low **Low-Medium Medium-High Divorce** £164 - £400 £401 - 750 £751 - £1000 £1001 - £1620 **LPA** £401 - £550 £90 - £200 £201 - £400 £551 - 1050
- Economic Insight report commissioned by SRA Price Transparency in the Legal Services Market http://www.sra.org.uk/documents/SRA/research/price-transparency-legal-services-market.pdf

£40 - £100

Ipsos MORI Commissioned by the Law Society and Legal Services Board - Online survey of individual's handling of legal issues in England & Wales https://research.legalservicesboard.org.uk/wp-content/media/Online-survey-of-inviduals-legal-issues-REPORT.pdf

£101 - £200



Wills

£301 - £600

